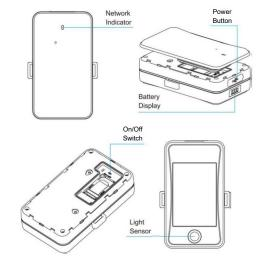
Product overview

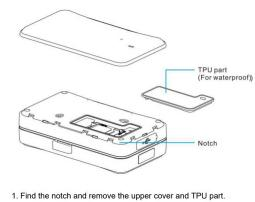
GPS + WIFI + LBS positioning Real-time location query Geo-fence alert Tamper alert Cover remove alert Strong magnet mount 10,000mAh battery powered IP65 dust and water resistant

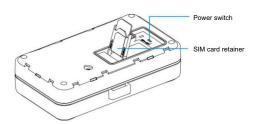


Specification

GSM	B5(850MHz)/B2(1900 MHz)	
GSIVI	B8(900MHz)/B3(1800MHz)	
LTE	B1 /B2/B3/B4/B5/B8/B12/B13/B18/	
	B19/B20/B26/B28/B66	
TTFF (open sky)	Avg. Cold start: <40sec;	
	Avg. Hot start: <1sec	
Location accuracy	<10m	
Dimension	109X61 X 30.5mm	
Weight	297g	
Battery	10000 mAh, 3.7V Li-Polymer battery	
Operating Temperature	-20°C to +70°C	
Transmit Protocol	TCP	

Product setup





2. Slide the retainer backward and rotate it up, and insert SIM card into it, then rotate it down and slide it frontward.

Common commands		
Command	Description	Remark
		In most countries, APN could be automatically adapted to local mobile operators. If not, please confirm your APN and do the setting.
APN	Set APN	APN, ApnName# or APN, ApnName,User,Password# Auto set APN will be turned off when set APN manually.
		APN# Query current APN
		If you need to use your own server, make sure you have changed the server setting.
SERVER	Platform R server setting	SERVER, 1,domain name,port# SERVER,0,IP,port# Default: SERVER, 1.GPSDEV. TRACKSOLID.COM,21102#
		SERVER# Check the current sever settings
		MODE,A,T1,T2# A=1-2; 1: Tracking mode, 2: Ultra power saving mode; Default: 1
MODE work	Set ing mode	When A=1, T1: Report interval of GPS data in moving status, range: 10-3600 seconds; default: 10 T2: Report interval of GPS data in static status, range: 180-86400 seconds; default: 0

When A=2, T1: start time of the report, format: HH:MM
T2: time interval, range: 1-72 hours, default: 24

Query the current working mode setting

Communa		T. C.
		PWDSW,A# A=ON
PWDSW	Set command password	PWDSW, A, B# A=Numbers and alphabets, 1-19 digits; Default: 666666 B=OFF
		When PWDSW is ON, all the command has to send with the password as the first parameter, e.g.: MODE,666666,1,30,30#
		PWDSW# Query current password setting
PASSWORE	Modify command password	PASSWORD,A, B# A=Old password, Default: 666666 B=New password
PWRLIMIT	Power OFF limitation	PWRLIMIT,ON# X=ON/OFF; ON: Not allow to power off with the device button, OFF: Allow to pow off with the device button; PWRLIMIT# Query the current PWRLIMIT setting
RESET	Reboot the device	RESET# The device will reboot in 20 Seconds whe receive this command

Recover all the settings to factory (Except server and APN)

Command Description Remark

FACTORY

Command	Description	Remark
PARAM	Query device parameters	
GPRSSET	Query platform server and APN Setting	
STATUS	Query status	

Standard parts list

Item	Quantity
JM-LL01 device	1
Adhesive magnetic board	1
Charging cable	1

JM-LL01 LTECATM1 &NB2 ASSET TERMINAL User Manual V1.1